

Incentive Process for Focus on Energy Instant Discount

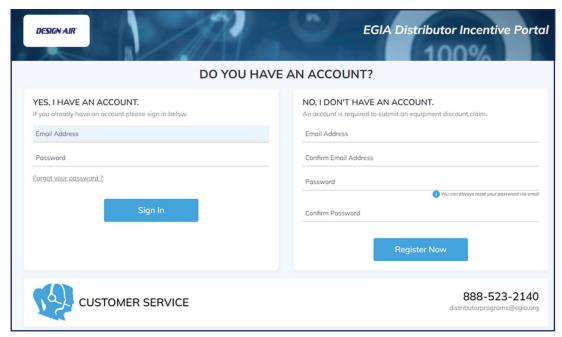
OVERVIEW

Use this document to guide you through the incentive process for Design Air's Focus on Energy Instant Discount.

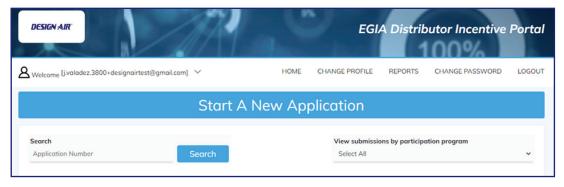
REQUIRED REGISTRATION DOCUMENTS

Design Air invoice reflecting the model and serial numbers on the application.

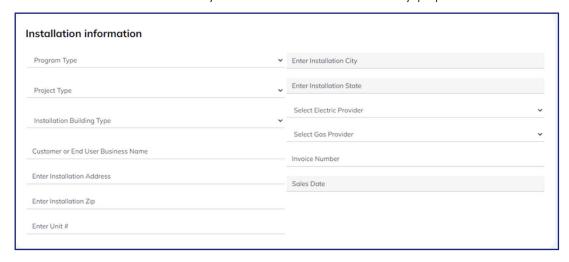
Step One - Login: Go to https://designair.distributorprograms.com/ and log in under 'Yes, I have an account.' If you do not have an account, you must register first.



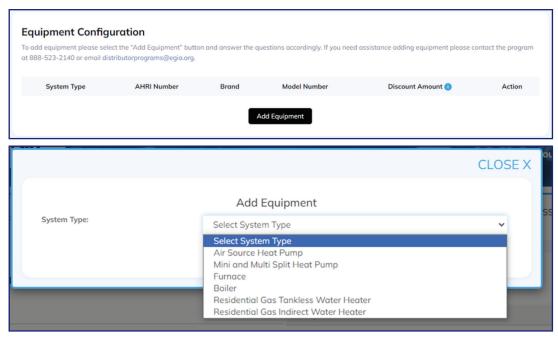
Step Two - Start a New Claim: Click "Start a New Application." The Focus on Energy Program will be chosen automatically. Then, click "Start a New Application" again.



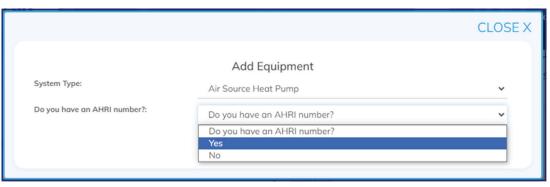
Step Three - Installation Information: Complete the form with the installation information. Please note that the installation city and state will automatically populate based on the zip code you enter.



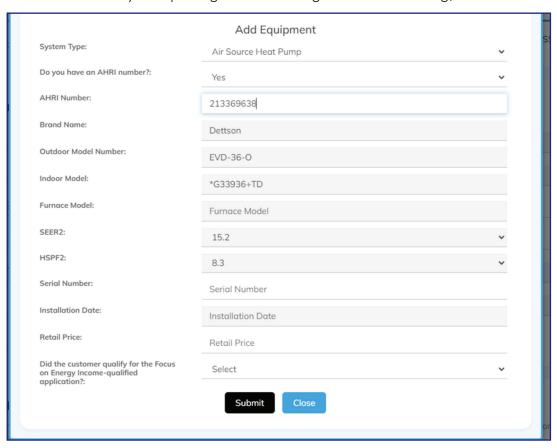
Step Four - *Equipment Configuration:* Click the 'Add Equipment' button to enter the installed equipment, then select the equipment type from the dropdown menu.



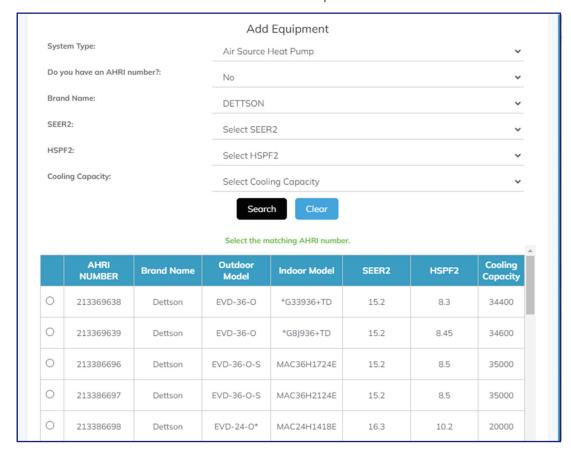
Answer the question, "Do you have an AHRI number?"



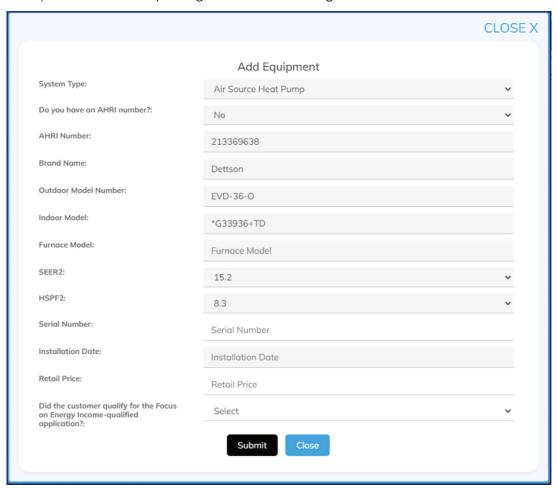
If you have an AHRI number: Enter it and the equipment details will be automatically populated. Finish the form by completing the remaining fields and clicking, "Submit."



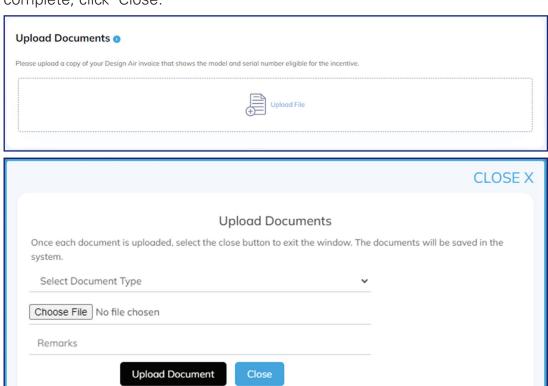
If you DO NOT have an AHRI number: Choose the brand and click "Search." Find the equipment in the search results and choose the correct option.



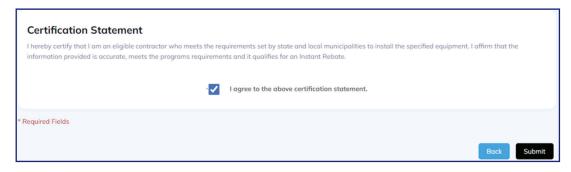
Complete the form by filling out the remaining fields and click 'Submit'.



Step Five - Upload Documents: Upload the required documents by clicking 'Upload File.' Choose the document type from the dropdown menu, choose the file, and after the upload is complete, click 'Close.'



Step Six - Certification Statement: Review the statement, check the box to confirm your agreement, and then click 'Submit.'



Confirmation: You will receive a confirmation email from distributorprograms@egia.org, please save this for your records. You can also check your application's status on the dashboard.